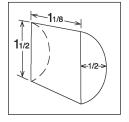




Hoshizaki America, Inc. "Types of Ice"

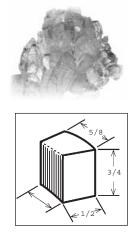
Crescent Cube - Individual, hard, clear, crescent shape **Models** - KM, KMD, KML, KMS, DKM models







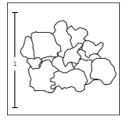
Cubelet - Chewable, soft, light, small pellet shape **Models** - C, F-C, FD-C, FS-C, DCM models





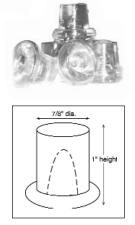
Flaked - Soft, light, chewable, various shapes **Models** - F models







"Top Hat" Cube - Individual, hard, clear, round shape **Models** - AM models





*Ice Dimensions are in Inches

Hoshizaki America, Inc.

"Superior Degree of Reliability"