GEMO956/0955 - NUGGET ICE MAKER





on certain models



Features

- · Space-saving 21" (533 mm) wide design.
- Produces up to 1,053 lbs (478 kg) of ice per day.
- · Soft, chewable nugget ice crystals.
- · Cools beverages faster and longer while maintaining flavors better.
- · Decreased water and power usage compared to cube ice makers.
- SystemSαfe load monitoring system constantly checks workload on gearbox, shutting down system before a problem develops and preventing costly repairs.
- · Water Sensor eliminates low or no water failures and cannot be affected by adverse water conditions.
- · Rugged stainless steel evaporator and auger ensures reliability.
- · Industrial-grade roller bearings and heavy-duty gearbox provide years of trouble-free service.

Options & Accessories

WATER FILTERS							
Ice Machine	Manifold						
Model	System	Replacement					
GEMO956	IFQ1-XL	IOMQXL (1)					
GEM0955	IFQFAL	IOPIQAL (I)					

Ice Maker Warranty

Every Ice-O-Matic ice maker is backed by a warranty that provides both parts and labor coverage.

- Three years Parts and Labor for all nugget ice maker parts.
- Five years **Parts** coverage on the compressor.

Ice Form



NUGGET ICE D	IMENSIONS
H x Dia. (in.)	1/2 x 3/8
H x Dia. (mm)	12.7 x 9.5

Bin Chart Kits for Combining Wider Bins with Smaller Models

	ICE STORAGE BINS										
	Model No. Capacity Width	B25 242 lbs (110 kg) 30 in (762 mm)	B40 344 lbs (156 kg) 30 in (762 mm)	B42 351 lbs (160 kg) 22in (559 mm)	B55 510 lbs (232 kg) 30 in (762 mm)	B700 680 lbs (308 kg) 30 in (762 mm)	B110 854 lbs (388 kg) 48 in (1,219 mm)	B1000 1000 lbs (454 kg) 48 in (1,219 mm)	B1300 1320 lbs (599 kg) 48 in (1,219 mm)	B1325 1325 lbs (601 kg) 60 in (1,524 mm)	B1600 1660 lbs (753 kg) 60 in (1,524 mm)
Kits	GEM0956/ GEM0955	KI	3T19	KBT24	KBT19	Kit Not Required	KBT23	Kit Not Required			
	GEM0956/ GEM0956 (2)	N/A					KBT222	Kit Not Required			

*See Ice-O-Matic Price List for Adapter Kits to combine ice makers with most available ice/beverage dispensers













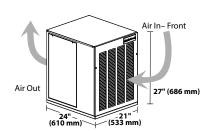
GEMO956/0955 - NUGGET ICE MAKER



Air Cooled

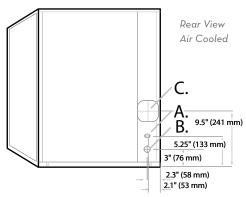
Please note: air-cooled units require 6" (152 mm) clearance for air intake and exhaust.

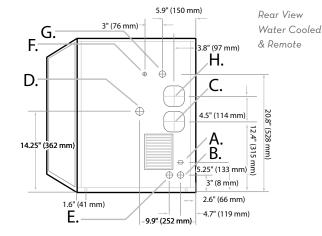
- A. Ice maker potable water in, 3/8" FPT.
- B. Ice maker water out, 3/4" FPT.
- C. Electrical inlet.



Water Cooled/Remote

- A. Ice maker water in, 3/8" FPT.
- B. Ice maker water out, 3/4" FPT.
- C. Electrical inlet.
- D. Condenser water in, 3/8" (water cooled only).
- E. Condenser water out, 1/2" (water cooled only).
- F. Liquid line, ³/₈" male coupling for precharged line set (remote only).
- G. Discharge line, 1/2" male coupling for precharged line set (remote only).
- H. Remote condenser junction box (remote only).





Operating Requirements

	MINIMUM	MAXIMUM			
		60 Hz 50 Hz			
Ambient Temp. Range Air	50°F (10°C)	100°F (38°C)			
Water Temp.	40°F (4.4°C)				
Water Pressure	20 PSIG (1.4 BAR)	120 PSIG (8.3 BAR)			
Remote Cond. Temps	-20°F (-29°C)	120°	F (50°C)		

Dimensions

ALL MODELS						
W x D x H (in.)	21 x 24 x 27					
W x D x H (mm)	533 x 610 x 686					

Specifications

			duction 24hrs	gallons per 100	Water Usage gallons per 100 lbs (45 kg) of Ice po°F (32°C) air/70°F (21°C) water per 100 lbs					
Model Number	Cond. Unit		90°F (32°C) air/ 70°F (21°C) water lbs (kg)	Potable	Condenser	(45 kg) of ice @ 90°F (32°C) air/ 70°F (21°C) water	Voltage Characteristics	Min. Circuit Ampacity	Max Breaker Size	Approx. BTUs per hour**
€ GEMO956A	Air	1,053 (478)	753 (342)		-	3.8	208-230/60/1	12.4	20	8330
GEMO956W	Water	1,053 (478)	877 (398)		77.0	2.8		11.8	15	
GEMO956R	Remote*	1,011 (459)	820 (371)	12.0	-	3.9		12.8	20	
GEMO955A	Air	1,053 (478)	770 (349)		-	4.54		10.7	16	8,053
GEMO955W	Water	1,128 (512)	927 (420)		87.5	3.27	220-240/50/1	10.2		0,053

*Requires RGA-1061-HM Remote Condenser with optional grill guard kit **BTUH is calculated 0°F Evaporator, 110°F Condensing, and 33 PSIG.

When installing a modular GEM on a drink dispenser. When installing a modular GEM on a drink dispenser, the **KGEMDISP MUST** be used.

NOTES:

Number of Wires:

3 (including ground)

Approx. Shipping Weight lbs (kg): (132) Refrigerant Type:

GEM0955A 220 (110) • GEM0955W 220 (100) • GEM0956A 290 (132) • GEM0956W 290 (132) • GEM0956R 290 GEM0956A = R404A • GEM0955A-49 = R449A